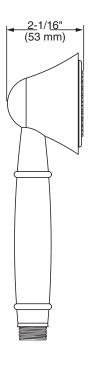


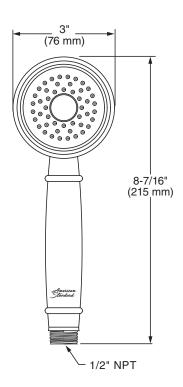




MODEL NUMBER:

☐ 1660.142 Hand Shower





GENERAL DESCRIPTION:

Single Function hand shower. Includes check valve to prevent cross flow of hot and cold water. Easy clean spray nozzles. 1.8 gpm/6.8 L/min. maximum flow rate.

PRODUCT FEATURES:

Single Function: Hand shower provides full spray for coverage of the user.

Easy Clean Spray Nozzles: Easily clean lime and calcium build up. Nozzles will not clog.



COMPLIANT



CALGREEN



ENERGY COMMISSION



SUGGESTED SPECIFICATION

Hand Shower shall include check valve to prevent cross flow of hot and cold water. Fitting shall be American Standard Model # 1660.142.____.

© 2019 AS America, Inc. 4/19

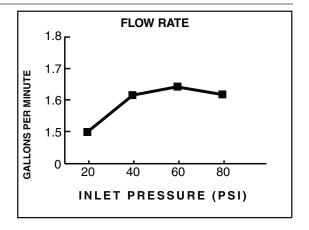


HAND SHOWER

CODES AND STANDARDS

These products meet or exceed the following codes and standards:

ASME A112.18.1 CSA B125.1



		Finish Options			
Burdent	Description	Polished Nickel	Legacy Bronze	Brushed Nickel	Polished Chrome
Product Number		013	278	295	002
1660.142	Hand Shower.				

Hand Shower Accessories						
Product Number	Description					
8888.035	59" Metal Shower Hose					
8888.053	79" Metal Shower Hose (Chrome Only)					
1660.400	Vacuum Breaker					
1660.410	Shower Arm Diverter					
8888.096	Shower Arm Bracket					

Hand Shower Accessories						
Product Number	Description					
8888.036	Fixed Wall Bracket					
8888.037	Wall Supply					
8888.068	Round Wall Supply					
8888.069	Square Wall Supply					
8888.038	Wall Supply Bracket					

PART OF LIXIL

© 2019 AS America, Inc. 4/19